



JOINT BASE PEARL HARBOR – HICKAM / RED HILL, HAWAII



**Prepared for: Defense Logistics Agency Energy** 

Ft. Belvoir, Virginia



Prepared under:

NAVFAC Atlantic Contract N62470-10-D-3000-0004

Submitted by:

Michael Baker Jr., Inc. Virginia Beach, VA

Date:

30 MARCH 2011



# FINAL 2011 BIENNIAL INTEGRITY TESTING REPORT OF BULK FIELD CONSTRUCTED UNDERGROUND STORAGE TANK 9

# ${\bf JOINT~BASE~PEARL~HARBOR~HICKAM/RED~HILL, HAWAII}$

Prepared for:

Defense Logistics Agency Energy Ft. Belvoir, VA

Prepared under:

NAVFAC Atlantic Contract N62470-10-D-3000-0004

Prepared by:

Michael Baker Jr., Inc. Virginia Beach, Virginia

30 MARCH 2011

# TABLE OF CONTENTS

	Page No
LIST (	OF ABBREVIATIONS AND ACRONYMSii
PROF	ESSIONAL ENGINEER CERTIFICATION:iii
EXEC	UTIVE SUMMARYiv
1.0	INTRODUCTION
1.1	Purpose of Project
1.2	Site Background and History
1.3	Historical Leak Detection Results
1.4	Project Scope
1.5	Project Team
1.6	Qualifications of Testing Procedures Used
2.0	INTEGRITY TESTING AND RESULTS
3.0	CONCLUSIONS AND RECOMMENDATIONS
3.1	Conclusions 5
3.2	Recommendations
4.0	REFERENCES
	<u>List of Tables</u>
Table 1	-1 Items Tested
Table 2	2-1 Test Results
	<u>List of Figures</u>
Figure	1-1: RED HILL – SYSTEM LAYOUT
Figure	1-2: Typical Tank Bottom Access
Figure	1-3: Typical Tank Top Access

# **List of Appendices**

Appendix A Mass Technology Corporation Test Report

# LIST OF ABBREVIATIONS AND ACRONYMS

Baker Michael Baker Jr., Inc.

BFCUST Bulk Field-Constructed Underground Storage Tank

BMP Best Management Practice

DLA Defense Logistics Agency

gph Gallons per hour

JB Joint Base

MDLR Minimum Detectable Leak Rate MTC Mass Technology Corporation

NAVFAC Naval Facilities Engineering Command

PMMS Precision Mass Measurement System

 $\begin{array}{ll} (P_D) & Probability \ of \ detection \\ (P_{FA}) & Probability \ of \ false \ alarm \\ PSA & Product \ Surface \ Area \\ \end{array}$ 

QA/QC Quality Assurance/Quality Control

PROFESSIONAL ENGINEER CERTIFICATION:

**Final 2011 Biennial Integrity Testing Report** Of Bulk Field Constructed Underground Storage Tank 9

Joint Base Pearl Harbor - Hickam / Red Hill, Hawaii

This report has been reviewed by a professional engineer and has been prepared in accordance

with good engineering practices. Laboratory results, field notes, and supporting data have been

reviewed and referenced correctly.

I hereby certify that I have examined this report and attest that it has been prepared in accordance

with good engineering practices.

Engineer: Christopher D. Caputi, P.E.

Registration Number: 032382

State: Virginia

Date: 30 March 2011

iii

#### **EXECUTIVE SUMMARY**

The scope of this project is to perform biennial integrity testing of Bulk Field Constructed Underground Storage Tank (BFCUST) 9 at Joint Base Pearl Harbor – Hickam / Red Hill, Hawaii. There are currently no regulations that outline test requirements for BFCUSTs at Red Hill. This test was performed as a Defense Logistics Agency (DLA) Energy best management practice (BMP).

BFCUST 9 was Mass Technology Corporation (MTC) integrity tested from 28 February to 9 March 2011 with no detectable leak above the test method's minimum detectable leak rate of 0.7 gallons per hour (gph) resulting in a passing test result.

BFCUST 9 should be retested on or before the biennial anniversary date of 9 March 2013.

#### 1.0 INTRODUCTION

## 1.1 Purpose of Project

The Defense Logistics Agency (DLA) Energy contracted Michael Baker Jr., Inc. (Baker) through Naval Facilities Engineering Command (NAVFAC) Atlantic Contract N62470-10-D-3000-0004 to perform biennial integrity testing of Bulk Field Constructed Underground Storage Tank (BFCUST) 9 at Joint Base (JB) Pearl Harbor – Hickam / Red Hill, Hawaii. There are currently no regulations that outline test requirements for BFCUSTs at Red Hill. This test was performed as a Defense Logistics Agency (DLA) Energy best management practice (BMP).

### 1.2 Site Background and History

BFCUST 9 is 100 feet in diameter, 250 feet in height and has a capacity of 12,600,000 gallons of JP-5. The BFCUSTs at Red Hill are constructed within Red Hill and are accessible through an underground tunnel system. The top tunnel is located approximately 60 feet below the top section of the tank. The bottom tunnel is located at the same elevation as the tank's base. runs equal to the bottom level of the tanks. The issue / receipt and water drain pipelines are adjacent to the tank and immediately accessible from within the lower tunnel..

#### 1.3 Historical Leak Detection Results

Historical records show that the last test performed on BFCUST 9 occurred in March 2008 with passing results.

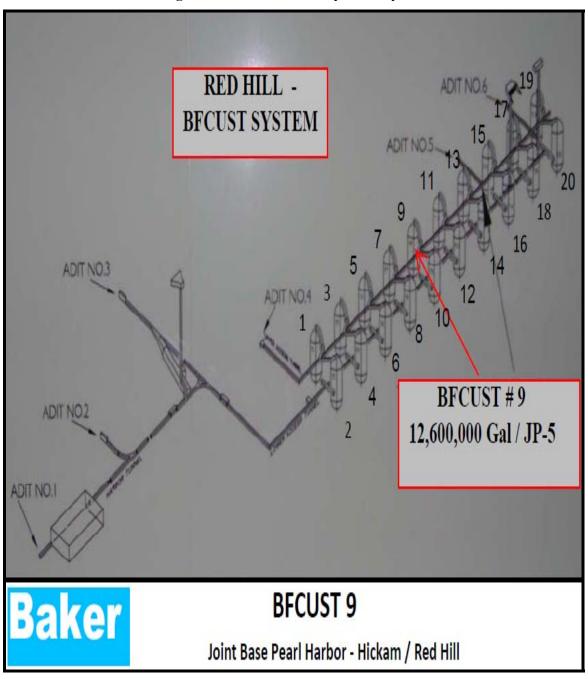
#### 1.4 Project Scope

A Mass Technology Corporation (MTC) integrity test on BFCUST 9 was performed from 28 February to 9 March 2011. Table 1-1 provides a description of the system tested. Figure 1-1 provides a detail of the Red Hill system layout and location of BFCUST 9. Figures 1-2 and 1-3 provide photographs of typical top and bottom of tank access.

**Table 1-1 Items Tested** 


Designation	Product	Volume (Gallons)	Height (Feet)	Diameter (Feet)	Comments	
BFCUST 9	JP-5	12,600,000	250	100	Product Level @ Test – 211.8 Feet	

Figure 1-1: RED HILL – System Layout



(Source: Baker, 2009)

**Figure 1-2: Typical Tank Bottom Access** 



(Source: Baker, 2009)

Figure 1-3: Typical Tank Top Access



(Source: Baker, 2009)

## 1.5 **Project Team**

Baker subcontracted MTC to perform the integrity testing. Oversight, coordination with facility fuels representatives, quality assurance/quality controls (QA/QC), final report preparation and submission. was provided by Baker personnel.

#### 1.6 Qualifications of Testing Procedures Used

The testing procedures used were those defined as the MTC - Precision Mass Measurement Systems (PMMS) SIM-1000 / CBU-1000 (72 hour test) leak detection method. Determination of leakage is based on the criteria established in the Ken Wilcox Associates third party evaluation. The MTC (PMMS) (72 hour test) is certified with a capability to detect leaks on a tank with a product surface area of 7,850 square feet at a rate of 0.35 gph, a probability of detection of 95 percent, and probability of a false alarm of 5 percent. Due to the extreme height of the tank a total of 168 hours of testing was performed. This time frame included 48 hour stabilization and two 72 hour test periods. The two 72 hour tests were averaged to achieve a conservative minimal detectable leak rate (MDLR) of 0.7 gph.

The description of the National Work Group on Leak Detection Evaluations (NWGLDE, 2011) for MTC's (PMMS) 72 hour test is provided below:

#### 72 hour test 50,000 gallons or greater

Leak rate is proportional to product surface area (PSA).

For tanks with PSA of 14,200 ft<sup>2</sup>, leak rate is 0.638 gph with  $P_D = 95\%$  and  $P_{FA} = 5\%$ .

For other tank sizes, leak rate equals [(PSA in ft<sup>2</sup> ÷ 14,200 ft<sup>2</sup>) x 0.638 gph].

Example:

For a tank with PSA =  $20,000 \text{ ft}^2$ ; leak rate =  $[(20,000 \text{ ft}^2 \div 14,200 \text{ ft}^2) \times 0.638 \text{ gph}] = 0.898 \text{ gph}$ .

## 2.0 INTEGRITY TESTING AND RESULTS

MTC's test report is provided in Appendix A. BFCUST 9 was integrity tested with no detectable leak above the test method's MDLR of 0.7 gph. Test results are listed in Table 2-1.

**Table 2-1 Test Results** 

Designation	Product	Volume (Gallons)	Height (Feet)	Certified MDLR (gph)	Test Date	Result
BFCUST 9	JP-5	12,600,000	250	0.7	2/28 - 3/9/2011	Pass

## 3.0 CONCLUSIONS AND RECOMMENDATIONS

## 3.1 <u>Conclusions</u>

BFCUST 9 passed the 2011 biennial integrity testing.

# 3.2 Recommendations

As a DLA BMP, BFCUST 9 should be retested on or before the biennial anniversary date of 9 March 2013.

# 4.0 REFERENCES

NWGLDE, 2011 Eighteenth Addition, 2011, List of Leak Detection Evaluations

for Storage Tank Systems. January 2011.

# APPENDIX A -

# MASS TECHNOLOGY CORP TEST REPORT



# Precision Leak Measurement Report P.O. Box 1578 Kilgore, Texas 75662

FISC Red Hill Pearl Harbor, HI Project Manager – Mr. Mark Caldon

Site Supervisor - Alfred Thyrring

Scope of Work: Furnish all required management, labor, services, materials and equipment

to perform the required annual tightness testing of Tank # 09 an

underground fuel storage tank located at FISC Red Hill, Pearl Harbor, HI.

Report compiled by: Karry D. Speaks

Date: <u>03-16-2011</u>

#### <u>Summary</u>

Testing of Tank # 09 a 12,600,000 gal underground storage tank located at FISC Red Hill, Pearl Harbor, Hawaii commenced February 28, 2011 and was completed March 9, 2011. The tank was filled with JP-5 and a precision leak test was conducted. The result of that testing is that the tank system is determined to be tight to isolation. All tank valves were adequately secured such that no unusual readings were noted. Testing was performed using the Mass Technology Corporation protocols set out in the third party evaluations. All tank valves were adequately secured such that any fluid loss was isolated to leakage. Therefore, the containment integrity of the tank was not compromised and the test is considered conclusive.

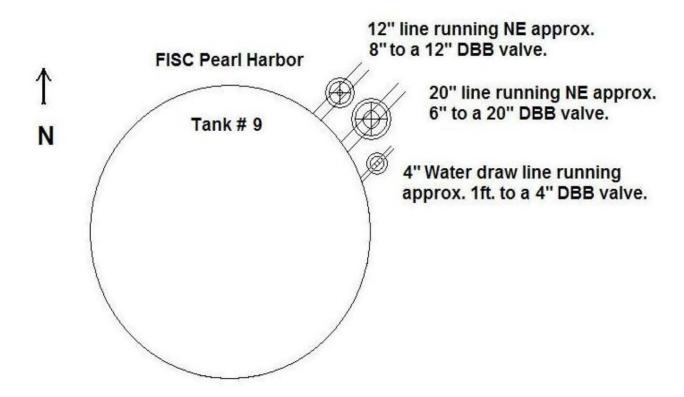
Tank # 09: After 168 hours of testing the tank is certified to be tight.



## Tank Data Tank # 09

Diameter:100 ft.Height:250 ft.Tank Type:Vertical USTContents:JP-5Properties:0.80 Specific GravityProduct Level:211.8 ft.

Start Date: 02-28-2011 Completion Date: 03-09-2011 Unit Operator: Alfred Thyrring Test Results: Certified Tight



All dimensions, line locations, sizes and valve descriptions have been furnished by the facility operator.

## Results

The fluid mass data was recorded over a 168-hour period. A linear regression of the recorded fluid mass data resulted in a leak rate detected below the minimum detection level of 0.7 gallons per hour. All tank valves were adequately secured such that any fluid loss was isolated to leakage. Therefore, the containment integrity of the tank was not compromised and the test is considered conclusive.

Tank # 09 is certified to be tight.

