

FINAL 2011 BIENNIAL INTEGRITY TESTING REPORT OF BULK FIELD CONSTRUCTED UNDERGROUND STORAGE TANK 20

# JOINT BASE PEARL HARBOR – HICKAM / RED HILL, HAWAII



Prepared under: NAVFAC Atlantic Contract N62470-10-D-3000-0004

Submitted by: Michael Baker Jr., Inc. Virginia Beach, VA

Date: 8 APRIL 2011







# FINAL 2011 BIENNIAL INTEGRITY TESTING REPORT OF BULK FIELD CONSTRUCTED UNDERGROUND STORAGE TANK 20

#### JOINT BASE PEARL HARBOR - HICKAM / RED HILL, HAWAII

Prepared for:

Defense Logistics Agency Energy Ft. Belvoir, VA

Prepared under:

NAVFAC Atlantic Contract N62470-10-D-3000-0004

Prepared by:

Michael Baker Jr., Inc. Virginia Beach, Virginia

8 APRIL 2011

# TABLE OF CONTENTS

# Page No.

LIST (	OF ABBREVIATIONS AND ACRONYMSii
PROFI	ESSIONAL ENGINEER CERTIFICATION:iii
EXEC	UTIVE SUMMARY iv
1.0	INTRODUCTION 1
1.1	Purpose of Project1
1.2	Site Background and History1
1.3	Historical Leak Detection Results 1
1.4	Project Scope1
1.5	Project Team
1.6	Qualifications of Testing Procedures Used4
2.0	INTEGRITY TESTING AND RESULTS
3.0	CONCLUSIONS AND RECOMMENDATIONS
3.1	Conclusions
3.2	Recommendations
4.0	REFERENCES

# List of Tables

Table 1-1 Items Tested	2
Table 2-1 Test Results	5

# List of Figures

Figure 1-1:	Red Hill – System Layout	2
Figure 1-2:	Typical Tank Bottom Access	3
Figure 1-3:	Typical Tank Top Access	3

# List of Appendices

Appendix A Mass Technology Corporation Test Report

# LIST OF ABBREVIATIONS AND ACRONYMS

Baker BFCUST BMP	Michael Baker Jr., Inc. Bulk Field-Constructed Underground Storage Tank Best Management Practice
DLA	Defense Logistics Agency
gph	Gallons per hour
JB	Joint Base
MDLR MTC	Minimum Detectable Leak Rate Mass Technology Corporation
NAVFAC	Naval Facilities Engineering Command
PMMS (P <sub>D</sub> ) (P <sub>FA</sub> ) PSA	Precision Mass Measurement System Probability of detection Probability of false alarm Product Surface Area
QA/QC	Quality Assurance/Quality Control

#### **PROFESSIONAL ENGINEER CERTIFICATION:**

# Final 2011 Biennial Integrity Testing Report Of Bulk Field Constructed Underground Storage Tank 20 Joint Base Pearl Harbor – Hickam / Red Hill, Hawaii

This report has been reviewed by a professional engineer and has been prepared in accordance with good engineering practices. Laboratory results, field notes, and supporting data have been reviewed and referenced correctly.

I hereby certify that I have examined this report and attest that it has been prepared in accordance with good engineering practices.

Engineer: Christopher D. Caputi, P.E.

Registration Number: 032382

State: Virginia

Date: 8 April 2011



#### **EXECUTIVE SUMMARY**

The scope of this project is to perform biennial integrity testing of Bulk Field Constructed Underground Storage Tank (BFCUST) 20 at Joint Base (JB) Pearl Harbor – Hickam / Red Hill, Hawaii. There are currently no regulations that outline test requirements for BFCUSTs at Red Hill. This test was performed as a Defense Logistics Agency (DLA) Energy best management practice (BMP).

BFCUST 20 was Mass Technology Corporation (MTC) integrity tested from 11 March to 18 March 2011 with no detectable leak above the test method's minimum detectable leak rate of 0.7 gallons per hour (gph) resulting in a passing test result.

BFCUST 20 should be retested on or before the biennial anniversary date of 18 March 2013.

#### 1.0 INTRODUCTION

#### 1.1 <u>Purpose of Project</u>

The Defense Logistics Agency (DLA) Energy contracted Michael Baker Jr., Inc. (Baker) through Naval Facilities Engineering Command (NAVFAC) Atlantic Contract N62470-10-D-3000-0004 to perform biennial integrity testing of Bulk Field Constructed Underground Storage Tank (BFCUST) 20 at Joint Base (JB) Pearl Harbor – Hickam / Red Hill, Hawaii. There are currently no regulations that outline test requirements for BFCUSTs at Red Hill. This test was performed as a DLA Energy best management practice (BMP).

#### 1.2 <u>Site Background and History</u>

BFCUST 20 is 100 feet in diameter, 250 feet in height and has a capacity of 12,600,000 gallons of JP-5. The BFCUSTs at Red Hill are constructed within Red Hill and are accessible through an underground tunnel system. The top tunnel is located approximately 60 feet below the top section of the tank. The bottom tunnel is located at the same elevation as the tank's base. The issue / receipt and water drain pipelines are adjacent to the tank and immediately accessible from within the lower tunnel.

#### 1.3 <u>Historical Leak Detection Results</u>

Historical records show that BFCUST 20 was out of service during 2009 test event and, therefore, not tested. The 2011 test is the first integrity test performed on the tank.

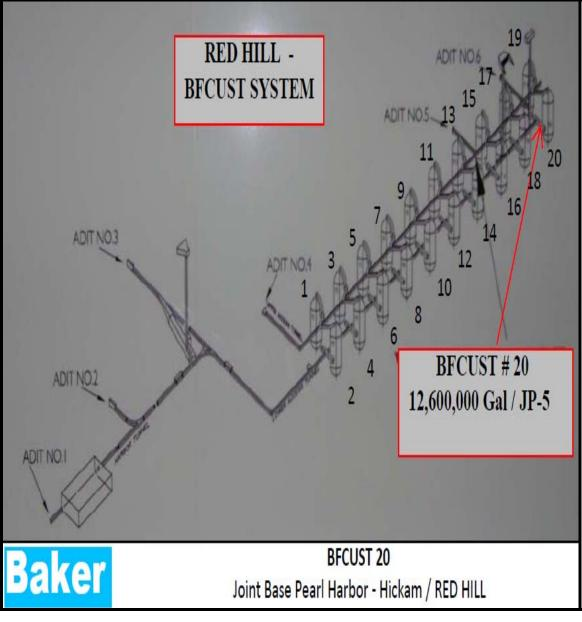
#### 1.4 <u>Project Scope</u>

A Mass Technology Corporation (MTC) integrity test on BFCUST 20 was performed from 11 March to 18 March 2011. Table 1-1 provides a description of the system tested. Figure 1-1 provides a detail of the Red Hill system layout and location of BFCUST 20. Figures 1-2 and 1-3 provide photographs of typical top and bottom of tank access.

**Table 1-1 Items Tested** 


Designation	Product	Volume (Gallons)	Height (Feet)	Diameter (Feet)	Comments	
BFCUST 20	JP-5	12,600,000	250	100	Product Level @ Test – 212 Feet	

Figure 1-1: Red Hill – System Layout



<sup>(</sup>Source: Baker, 2009)

Figure 1-2: Typical Tank Bottom Access



(Source: Baker, 2009)

Figure 1-3: Typical Tank Top Access



(Source: Baker, 2009)

#### 1.5 <u>Project Team</u>

Baker subcontracted MTC to perform the integrity testing. Oversight, coordination with facility fuels representatives, quality assurance/quality controls, and final report preparation and submission was provided by Baker personnel.

#### 1.6 Qualifications of Testing Procedures Used

The testing procedures used were those defined as the MTC - Precision Mass Measurement Systems (PMMS) SIM-1000 / CBU-1000 (72 hour test) leak detection method. Determination of leakage was based on the criteria established in the Ken Wilcox Associates third party evaluation. The MTC - PMMS (72 hour test) is certified with a capability to detect leaks on a tank with a product surface area of 7,850 square feet at a rate of 0.35 gallons per hour (gph), a probability of detection of 95 percent, and probability of a false alarm of 5 percent. Due to the extreme height of the tank a total of 168 hours of testing was performed. This time frame included 48 hour stabilization and two 72 hour test periods. The two 72 hour tests were averaged to achieve a conservative minimal detectable leak rate (MDLR) of 0.7 gph.

The description of the National Work Group on Leak Detection Evaluations (NWGLDE, 2011) for MTC's - PMMS 72 hour test is provided below:

# **72 hour test 50,000 gallons or greater**Leak rate is proportional to product surface area (PSA).For tanks with PSA of 14,200 ft², leak rate is 0.638 gph with $P_D = 95\%$ and $P_{FA} = 5\%$ .For other tank sizes, leak rate equals [(PSA in ft² ÷ 14,200 ft²) x 0.638 gph].Example:For a tank with PSA = 20,000 ft²; leak rate = [(20,000 ft² ÷ 14,200 ft²) x 0.638 gph] = 0.898gph.

## 2.0 INTEGRITY TESTING AND RESULTS

MTC's test report is provided in Appendix A. BFCUST 20 was integrity tested with no detectable leak above the test method's MDLR of 0.7 gph. Test results are listed in Table 2-1.

Designation	Product	Volume (Gallons)	Height (Feet)	Certified MDLR (gph)	Test Date	Result
BFCUST 20	JP-5	12,600,000	250	0.7	3/11 - 3/18/2011	Pass

 Table 2-1 Test Results

#### 3.0 CONCLUSIONS AND RECOMMENDATIONS

### 3.1 <u>Conclusions</u>

BFCUST 20 passed the 2011 biennial integrity testing.

# 3.2 <u>Recommendations</u>

As a DLA Energy BMP, BFCUST 20 should be retested on or before the biennial anniversary date of 18 March 2013.

# 4.0 **REFERENCES**

NWGLDE, 2011Eighteenth Addition, 2011, List of Leak Detection Evaluationsfor Storage Tank Systems. January 2011.

Baker

APPENDIX A -

MASS TECHNOLOGY CORP TEST REPORT



FISC Red Hill Pearl Harbor, HI Project Manager – Mr. Mark Caldon

Site Supervisor – Alfred Thyrring

Scope of Work: Furnish all required management, labor, services, materials and equipment to perform the required annual tightness testing of Tank # 20 an underground fuel storage tank located at FISC Red Hill, Pearl Harbor, HI.

Report compiled by: Report compiled by: Report Compiled by:

Date: 04-05-2011

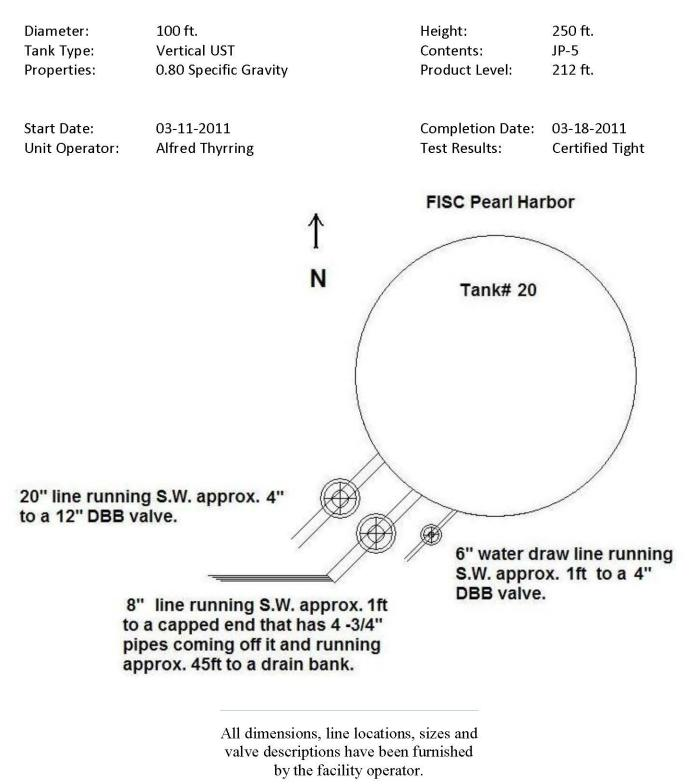
# Summary

Testing of Tank # 20 a 12,600,000 gal underground storage tank located at FISC Red Hill, Pearl Harbor, Hawaii commenced March 11, 2011 and was completed March 18, 2011. The tank was filled with JP-5 and a precision leak test was conducted. The result of that testing is that the tank system is determined to be tight to isolation. All tank valves were adequately secured such that no unusual readings were noted. Testing was performed using the Mass Technology Corporation protocols set out in the third party evaluations. All tank valves were adequately secured such that any fluid loss was isolated to leakage. Therefore, the containment integrity of the tank was not compromised and the test is considered conclusive.

Tank # 20: After 168 hours of testing the tank is certified to be tight.



# <u> Tank Data Tank # 20</u>



MC Mass Technology 2

#### <u>Results</u>

The fluid mass data was recorded over a 168-hour period. A linear regression of the recorded fluid mass data resulted in a leak rate detected below the minimum detection level of 0.7 gallons per hour. All tank valves were adequately secured such that any fluid loss was isolated to leakage. Therefore, the containment integrity of the tank was not compromised and the test is considered conclusive.

Tank # 20 is certified to be tight.

